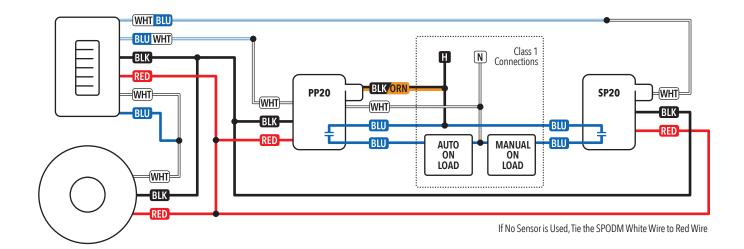
Sensor Switch...

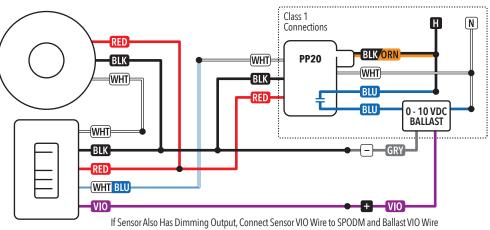
## WallPods Wiring Diagrams

BI-LEVEL (AUTO-ON / MANUAL ON) SOLUTION W/ OCCUPANCY SENSOR: SINGLE GANG



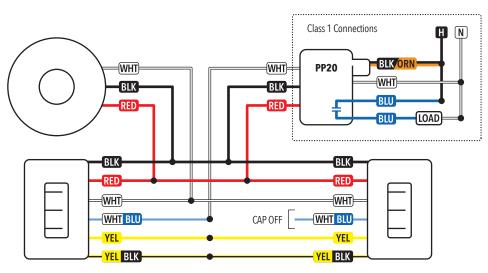
11

## MANUAL ON/DIMMING W/ OCCUPANCY SENSOR



If No Sensor is Used, Tie the SPODM White Wire to Red Wire

## 3-WAY MANUAL ON SOLUTION W/ OCCUPANCY SENSOR: SINGLE GANG



If No Sensor is Used, Tie the SPODM White Wire to Red Wire

BI-LEVEL (AUTO-ON / MANUAL ON) SOLUTION W/ OCCUPANCY SENSOR: TWO-GANG

